

DEVELOPING ANTIBODIES AND VACCINES FOR CANCER

Highly impressive clinical data for lead asset SCIB1 that could make a significant impact on melanoma patient survival

Lindy Durrant, CEO
Sath Nirmalananthan, CFO
Jean-Michel Cosséry, Non-Executive Chairman

November 2023

LSE: SCLP.L



Scancell at a glance



USP: Novel targets in immuno-oncology

A world-leader in cancer vaccines and antibodies

- Clinical stage company with two cancer vaccines in the clinic
- Groundbreaking science leads to validated preclinical results and rapid entry into the clinic
- Strong patent position: 19 patent families
- Impressive early clinical results for end stage cancer patients with unmet needs

Specialist investor backing and strong financial position

- AIM listed and backed by blue chip specialist biotech investors (Redmile Group (29.4%), Vulpes 14%))
- Well-funded with cash through to early 2025, with £85m raised to date, £48m in the last 3 years
- Active licensing discussions
 ongoing further to the licensing
 deal with Genmab for one of our
 five mAbs milestones of up to
 \$624m and single digit royalties

Experienced team focused on delivery

- Experienced board, leadership and skilled scientific teams with a track record of delivering multiple 'in-house' and clinically and commercially validated assets
- Lean focused organisation: 61 employees focusing on achieving milestones for lead candidates
- Expanding commercial and clinical development capability in-house to drive products forward in efficient timelines

November 23 2

Skilled Leadership team





Lindy Durrant, CEO & CSO
Internationally recognised
immunologist in the field of tumour
therapy and founder of Scancell.
Worked for over 25 years in
translational research, developing
products for clinical trials, including
monoclonal antibodies and cancer
vaccines.



Sath Nirmalananthan, CFO

Experienced finance professional
with over 15 years' experience
across healthcare in FTSE and
NASDAQ listed companies,
investment banking and
audit. Holds an ACA (ICAEW) and is
a Non-Executive of the audit
committee at The Institute of
Cancer Research.



Robert Miller, Medical Director
Trained as a cardiothoracic surgeon
but also has over 32 years of
experience in drug development.
He has worked for AstraZeneca and
Protodigm and as Chief Medical
Officer with several Biotech
companies.



Sally Adams, CDO

Engaged in several senior
management roles in drug
development, encompassing
manufacturing, quality, regulatory
submissions and early-stage clinical
studies, with particular emphasis
on complex biological entities.



Business Development

More than 10 years of experience in business development at leading UK biotech overseeing out-licensing for cell therapy, vaccines and antibodies. Previous companies include Abcam, Cancer Research Technology, Isogenica and ImaginAb. She holds a PhD in Cell and Molecular Biology.



Executive Chairman
Global experience in oncology and corporate management with a global track record of success.
Focused on progressing new cancer therapies for patients and enhancing shareholder value.

Jean-Michel Cosséry, Non-



Deputy Chairman
Experienced life sciences financier
with over 25 years of capital
markets and investment banking
experience, contributing strong
strategic and corporate finance
skills to the Group.

Susan Clement Davies, Director,



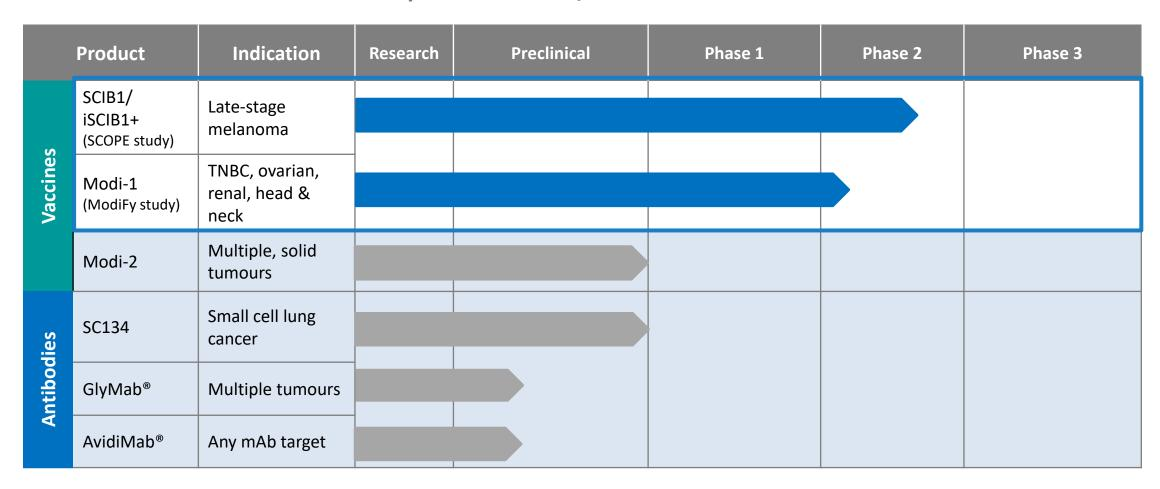
Ursula Ney, Director
Extensive experience in the pharmaceutical and biotechnology industries, with broad understanding of biologics and small molecule drug development across a range of therapeutic areas, including monoclonal antibodies.

3

Growing innovative Pipeline



Near term focus on clinical development of SCIB1/iSCIB1+ & Modi-1



Full product portfolio and indications included in appendix

Scancell development highlights



Clinically validated vaccine and antibody technology platforms with multiple value drivers

Non-personalised cancer vaccines

Vaccine platform 1 (SCIB1 from Immunobody®):

- ► Impressive Phase 2 early efficacy data on the first 11 patients treated with SCIB1/CPIs in melanoma showed an 82% objective response rate (ORR)
- ▶ No toxicity from SCIB1 alone or when added to CPI treatment
- ► These results are so strong there is a greater than 90% probability they will be confirmed in the larger patient cohort H1 2024.
- The SCOPE trial has now successfully transitioned into the second stage. Recruitment is expected to be complete by the end of 2023 with data available in H1 2024.
- ► Potential to become the new benchmark for unresectable metastatic melanoma treatment (a \$1.5bn¹ market)

Vaccine platform 2 (Modi-1 from Moditope®):

- Currently in Phase 2 trial for Head & Neck and Renal Carcinoma, two strong unmet medical needs
- ▶ 11 patients are undergoing treatment
- Results with Modi-1 with checkpoint inhibitors are expected in 2024



Antibodies

- Licensing opportunities for a range of antibodies
- Interest expressed by Pharma & Biotechs for ADC and CART applications.
- Validated by Genmab in a \$624M license agreement for ADC for one of the antibodies to treat one of the most difficult cancers: pancreas

Revenues from preclinical antibody platform partially de-risks the business model by providing non dilutive cash

¹ Management Estimate

SCIB1 for unresected metastatic melanoma
Stimulating potent killer T cells



SCIB1 is a competitive vaccine in the Oncology Vaccine Space



Personalised mRNA vaccines (e.g., Moderna, BioNTech) pose economic and technical challenges

- ▶ Not off the shelf, several weeks to prepare, need a biopsy, adding to cost to make and distribute
- ► Uses multiple unvalidated epitopes which limits efficacy

► Scancell's DNA vaccine technologies unlock potential for a non-personalised cancer vaccine

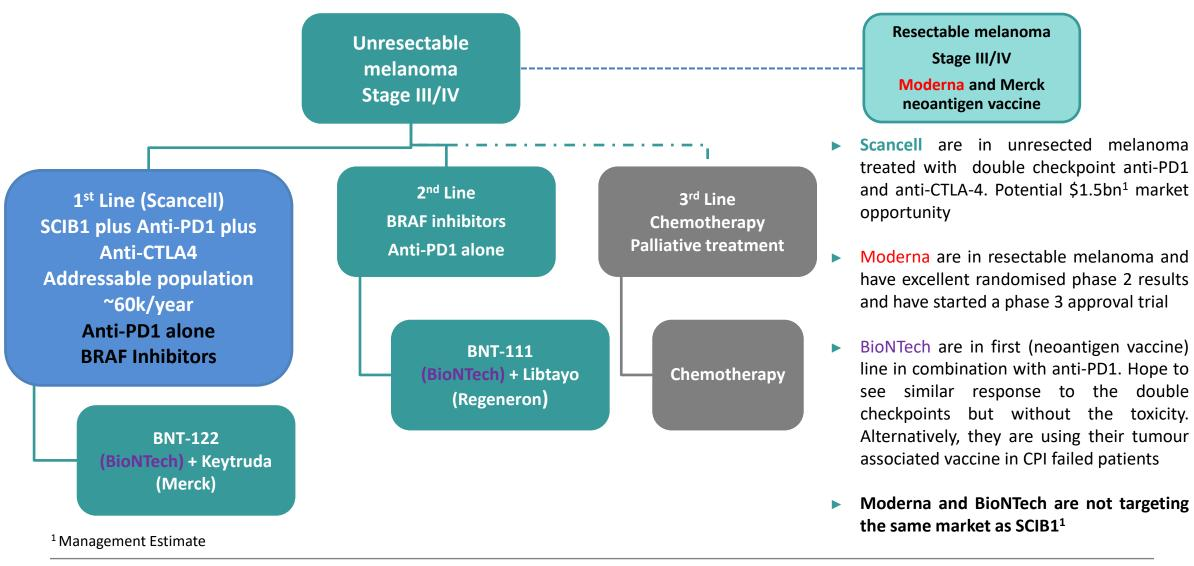
- ▶ Scancell solves the challenges presented by existing technologies and could unlock a non-personalised cancer vaccine
- ► A DNA vaccine inducing potent cytotoxic CD8 T cell responses against multiple epitopes with a dual mechanism of action attacking cancer on multiple fronts
- ▶ Direct and indirect Fc targeting of activated dendritic cells
- **Few side effects** from SCIB1 alone or when added to CPI treatment
- ▶ Off the shelf, 'easy' to make and distribute, to be used in unresectable melanoma, pricing flexibility
- ▶ Needle free delivery: patients' favourite

► Improved efficacy in combination with CPI therapy... riding the tail of the leaders

- ▶ Synergy (not competition) with immunotherapies and checkpoint inhibitors (CPI market size predicted to be >\$50 billion by 2027*)
 - ► CPIs open up immune access to the tumour
 - Scancell vaccines boost the immune system to attack the exposed tumours

Clinical development landscape – unresectable melanoma



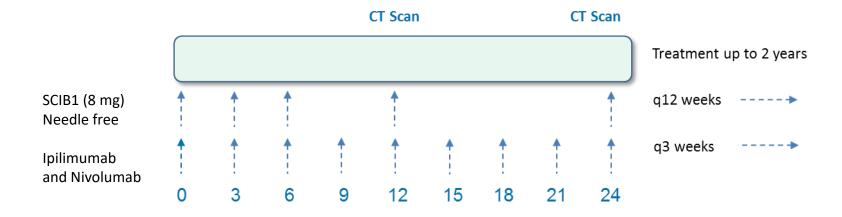


SCOPE trial of SCIB1 our lead asset



Patient population

- ▶ Histologically confirmed, unresectable AJCC stage III or stage IV melanoma
- ▶ No prior systemic treatment for advanced disease
- Suitable for treatment with ipilimumab and nivolumab, with measurable disease
- ► Simon stage 1 >8/15 ORR; Simon stage 2 >27/43 ORR

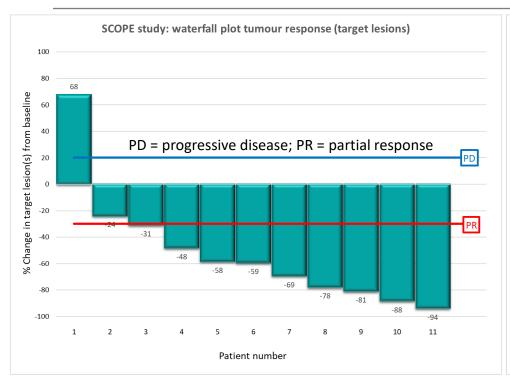


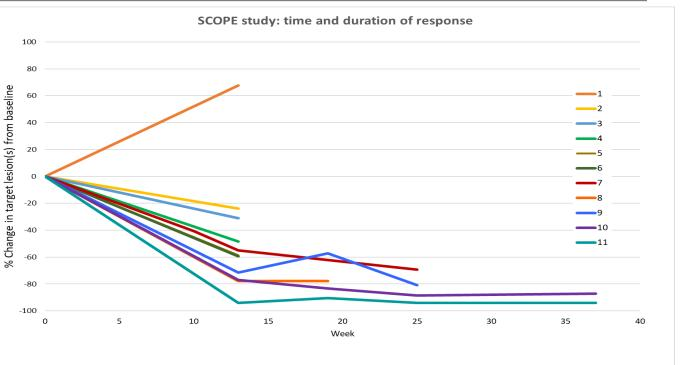
Assumptions

- ▶ Response rate to ipilimumab and nivolumab = 50%
- ▶ Response rate of interest for combination = 70%

Strong early clinical results from stage one of SCOPE study- September SCIB1 in combination with CPIs







From the 11 first patients recruited and analysed so far:

- ▶ 9/11 patients have shown a response
- ► The ORR of 82% is better than the planned response of 70% for this trial
- The responses are durable
- ► To our knowledge no other combination is showing this response rate

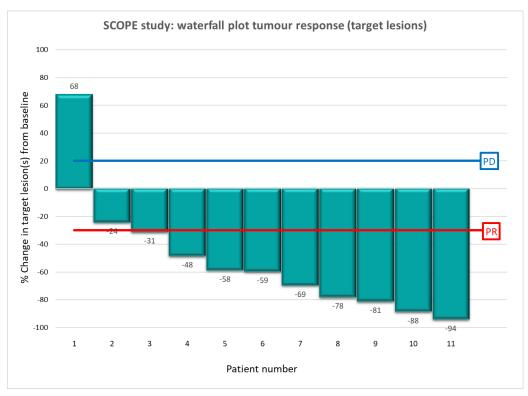
Why should we get excited about... 11 patients?

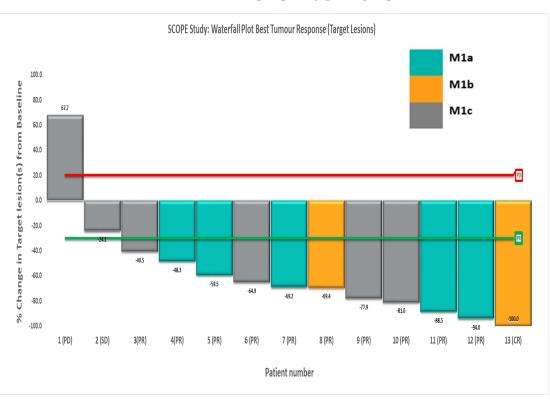
- ► Recruitment is strong because of high demand from investigators
- 9 responders allows us to declare non-futility i.e. we should proceed
- Literature shows that CPIs alone give a 50% ORR in the real-world setting and not the 82% seen here
- An earlier study using SCIB1 monotherapy showed clinical activity
- Greater than 90% probability of replicating this data in the full cohort of 43 patients

SCOPE update – November 2023



September 2023





- ▶ 9/11 patients responded
- ► One stable (patient #2)
- One patient progressed (patient #1)

- ▶ 11/13 patients responded
- ▶ 9 confirmed partial responses at 19+ weeks
- ▶ 1 CR

SCIB1 is now ready to pursue the unresected melanoma market



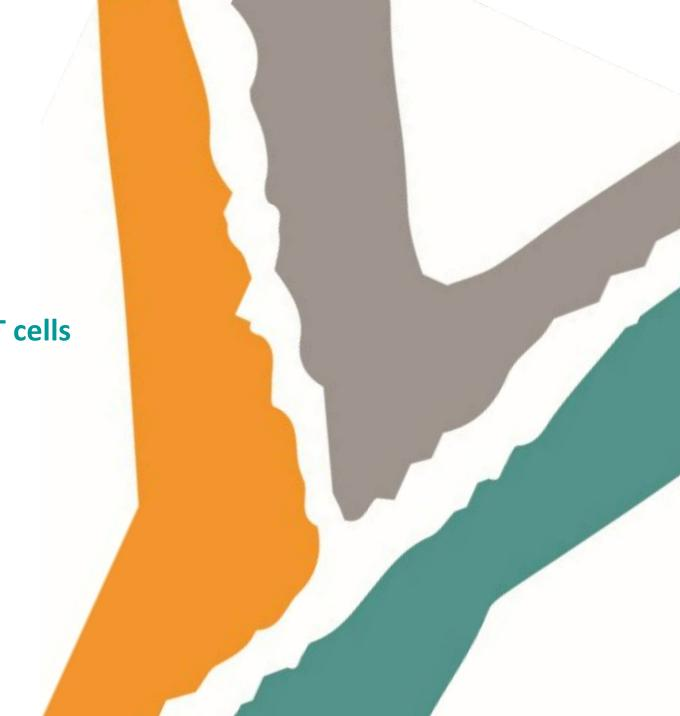
Potential to help patients not covered by current treatments

- ► SCIB1 is being developed in cutaneous melanoma –compelling efficacy data
 - ▶ Post resection patients: 95% disease-free survival (DFS) at 12 months and 88% at 5 years
 - ▶ Unresected patients: 60% stable disease
 - ► Unresected patients in combination with double CPIs: 82% ORR
- ▶ iSCIB1+ second generation technology offers improved product
 - ▶ No HLA screening, can access 100% of the addressable market
 - ► AvidiMab® modification increases potency and gives 15 years extended patent protection
 - ▶ Very little risk of iSCIB1+ not working as it the same as SCIB1 but with more epitopes expressed by melanoma
 - ► A study amendment has been submitted to the MRHA to add a new cohort of iSCIB1+ patients to the SCOPE trial
- ► SCIB1 currently in Phase 2 in combination with ipilimumab and nivolumab, delivered with needle free device, and will transit to iSCIB1+ in Q4 2023
- ▶ Phase 2/3 adapted registration trial being planned with attractive licensing potential

Vaccines

2. Moditope®

Stimulating pro-inflammatory killer CD4 T cells



Modi-1 with a unique mechanism of action

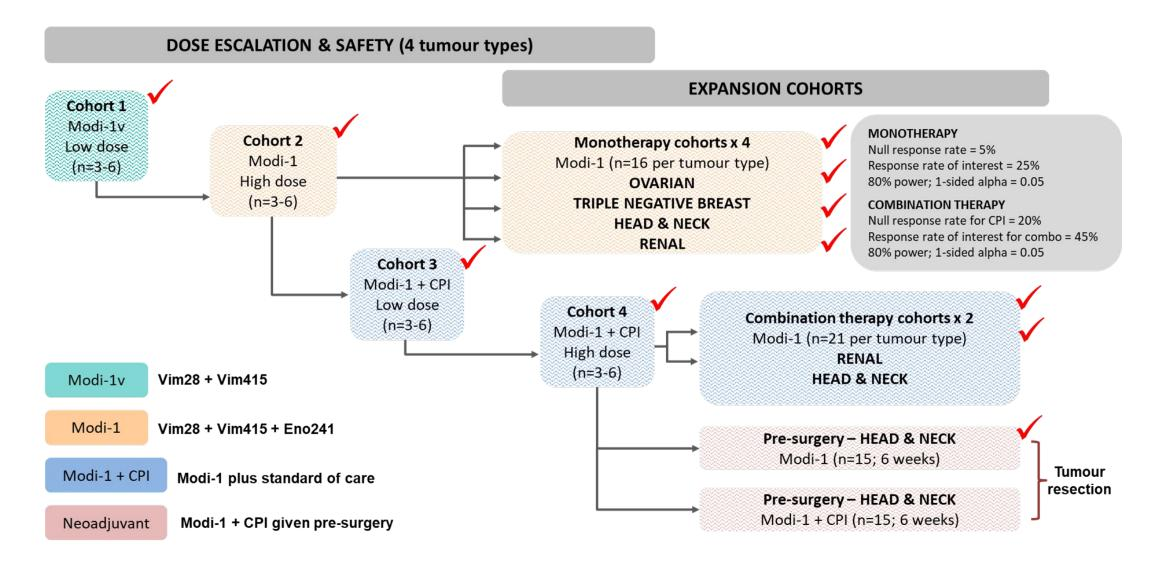


Moditope® platform stimulates pro-inflammatory killer CD4 T cells to post-translational modifications

- ► Composed of combination of three citrullinated peptides linked to an adjuvant, from two target antigens that are commonly modified in cancer cells
 - ▶ Vimentin expressed during epithelial to mesenchymal transition which occurs during metastases
 - Alpha-enolase (α-enolase) mediates glycolysis (cancer cell survival mechanism) and is overexpressed in a wide variety of cancers
- ▶ Potent T cell responses and strong anti-tumour activity observed in preclinical models
- ► First-in-human clinical study of Modi-1 underway to explore safety, immunological activity and preliminary efficacy in patients with solid tumours
- ► Target cancer indications include advanced head and neck, ovarian, triple-negative breast and renal carcinomas
- Administered as either monotherapy or in combination with checkpoint inhibitors in patients with advanced tumours or as neoadjuvant therapy [NCT05329532]

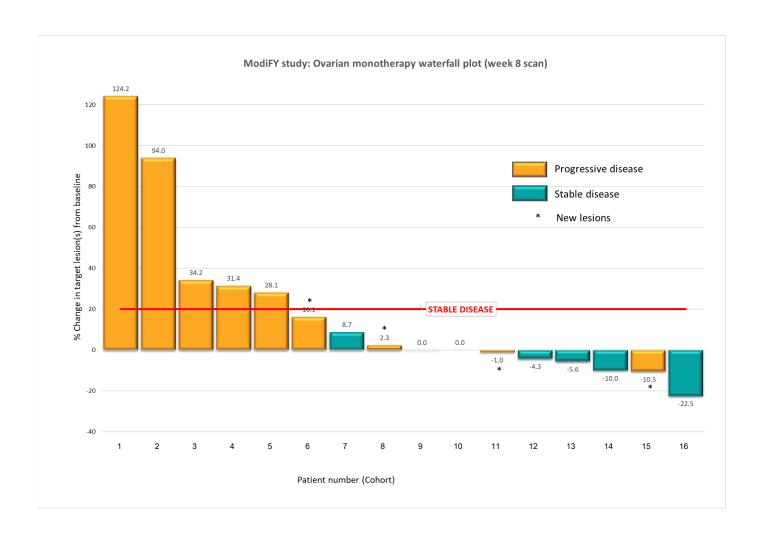
ModiFY Phase 1/2 trial of Modi-1 actively recruiting patients in four different tumour indications





ModiFY: First complete cohort of Modi-1 monotherapy in advanced Ovarian cancer





- ► 16 patients scanned and 7 stable responses by RECIST (44%). Stable disease = between 20% and -30% change in target lesion size with no new lesions present
- Data similar to monotherapy SCIB1 in unresected patients
- Should see stronger responses in combination with CPIs particularly anti-PD1 and anti-CTLA4 but these are not approved for ovarian cancer
- ► Show syngery with Modi-1 and anti-PD1 in H&N cancer
- consider a new cohort with HCC where the double CPIs are indicated and then persuade pharma to combine Modi-1 with double CPIs in ovarian cancer

November 23 16

ModiFY trial now recruiting patients for monotherapy and for Modi-1 in combination with CPIs



44% of actively progressing ovarian cancer patients achieved stable disease

- Ovarian monotherapy cohort fully recruited (n=16)
- All patients failed on previous treatments and with actively progressing disease
- ▶ 44% (7/16) achieved stable disease for at least 8 weeks, with some patients experiencing stability for over 4 months

Dr David Pinato, Principal Investigator at Imperial College, commented:

"Advanced ovarian cancer is an aggressive cancer which is hard to treat. A disease control rate of 44% with Modi-1 in patients who have exhausted most treatment options is very encouraging".

- ▶ Opportunity to improve response rate further in this difficult to treat ovarian cancer in combination therapy with checkpoint inhibitors, not currently approved in this patient group
- ▶ Supporting data to be provided by other tumour types being studied in combination with checkpoint inhibitors
- ► Cohort 4 (n=3) fully recruited to assess safety of full dose Modi-1 in combination with nivolumab; safety review has now allowed expansion cohorts (focusing on head & neck, renal cancers) and the neoadjuvant study
- Topline data expected to be reported during 2024

ANTIBODIES

Targeting glycans preferentially expressed on tumours



GlyMab® – unlocking the value of tumour glycans

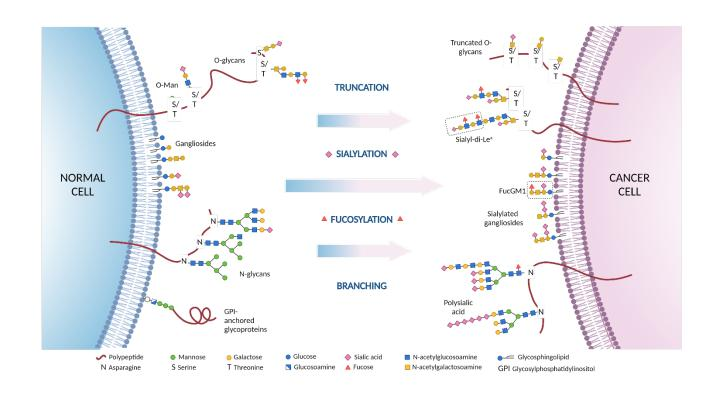


- Scancell has the know how to make high affinity, humanised/human IgG anti-glycan antibodies
- ► Portfolio of patent protected anti-glycan antibodies with excellent specificity, binding strongly to tumours and showing restricted normal tissue expression

Current GlyMab® assets

SC129	 Genmab licensed asset Sialyl-di-Lewis^a Pancreatic cancer
SC134	TCB lead targetFucosyl GM1Small cell lung cancer
SC2811	Stimulatory mAb targetSSEA4Any solid tumour
SC88	Lewis ^{acx} Colorectal cancer
SC27	 Lewis^y Ovarian cancer

TCB = T cell bispecific



AvidiMab® – a proprietary platform for enhancing the avidity of antibodies



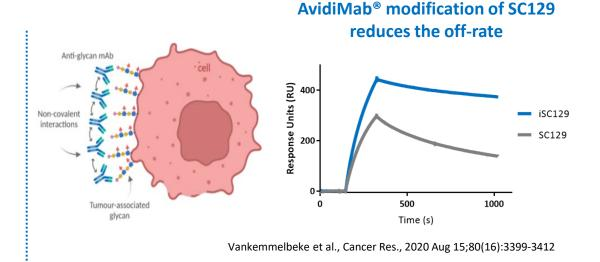
What is it? A proprietary platform for enhancing the avidity of antibodies

What does it do? Promotes non-covalent Fc-Fc interactions of antibodies

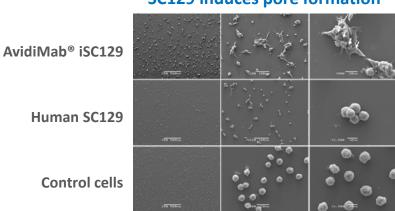
Why is it important? It can facilitate receptor clustering, improve antigen occupancy, reduce antibody off rate and increase direct killing of anti-glycan antibodies

Is the technology protected? Scancell applied for the AvidiMab® platform patent in 2021

Can the technology be applied to any antibody? Yes in theory



SC129 induces pore formation



November 23 20

Anti-Glycan antibodies uniquely positioned in a booming market



Anti-glycan antibodies have exquisite tumour specificity and can be developed into multiple products

- Scancell is one of only a few companies worldwide with the know how to make high affinity anti-glycan monoclonal antibodies (mAbs)
- Portfolio of anti-glycan antibodies with excellent specificity provide multiple licensing opportunities
 - ▶ Validation of the GlyMab® platform by leading antibody biotech, Genmab
 - ▶ Upfront payment plus milestones totalling up to \$624m, plus single digit royalties on sales
- Opportunities to co-develop and develop own products in-house
- ► Each antibody can be developed into multiple products, expanding utility and potential market value
 - ▶ Global cancer monoclonal antibody market size \$42 billion in 2021; market anticipated to reach \$57 billion by 2028*
- ► AvidiMab® technology has potential to improve the therapeutic index of any mAb
 - ► Attractive to big pharma to enhance efficacy and extend patent life of highly profitable mAbs
 - ► CPI pembrolizumab (Keytruda) is one of the best-selling drugs worldwide, generating nearly \$21 billion in revenue during 2022[‡]
 - ▶ Global drug sales of trastuzumab (Herceptin) were \$4 billion in 2020; declining due to the rise in biosimilars§

Financials, Timelines and Outlook



Scancell Key Financial Highlights



£'m	2023	2022 Restated
Revenue	5.3m	-
Development Expenses	(11.6m)	(9.5m)
Administrative Expenses	(5.0m)	(4.8m)
Operating Loss	(11.9m)	(13.3m)
Loss Before Taxation	(14.3m)	(6.3m)
Taxation	2.4m	1.7m
Loss for Year	(11.9m)	(4.7m)

Cash and Cash Equivalents	19.9m	28.7m
Shares Outstanding	815.2m	
Fully diluted shares	1,069.9m	

- Revenue of £5.3m reflects the first milestone payment from Genmab licensing deal.
 Development on track to meet future clinical and regulatory milestones
- Development Expenses of £11.6m reflects inhouse clinical and manufacturing spend focussed on SCOPE and ModiFY clinical trials
- Administrative Expenses of £5.0m with a lean overheads supporting on clinical development of lead assets
- Cash of £19.9m with runway until early 2025 achieving near-term clinical milestones in 2024
- Convertible loan notes of £20m with maturity date of August 2025 & November 2025
- Continuously assessing options to build value and maintain momentum in the business

Full Financial Statements available on Company Website (FINANCIAL INFO – Scancell)

November 23 23

Strong pipeline of news flow over next 2 years



		2023	H1 2024	H2 2024	2025
Vaccines	SCIB1/ iSCIB1+ SCOPE	SCIB1 + CPI 9/11 responses	SCIB1 +CPI 27/43 (34) responses iSCIB1+ 9/11 responses	Phase 2/3 registration study ¹	Results of Phase 2 randomised trial
	Modi-1 ModiFY	Modi-1/CPI & neoadjuvant expansion	Early clinical results		
odies	134 TCB				Phase 1/2¹
Antibodies	GlyMab [®] / AvidiMab [®]	4	3	•	

Current cash runway to early 2025

¹Subject to further out-licensing, partnering and/or further financing

CPI: Checkpoint inhibitor ORR: Overall response rate PFS: Progressionfree survival

Outlook



Near term clinical milestones and value drivers

SCOPE Study

- Second stage recruitment of SCOPE study with SCIB1 of 43 patients
- Second stage SCOPE efficacy data with SCIB1 available in H1 2024
- Phase 2/3 seamless adaptive registration trial with SCIB1 or iSCIB1+ to begin in 2024

ModiFY

ModiFY trial to continue recruitment in the expansion cohorts with early clinical data expected in 2024

Antibodies & Other

- Out-licensing discussions for the GlyMab® and AvidiMab® platforms
- Partnering options continually assessed to drive further value in all assets

November 23 25

Thank you

www.scancell.co.uk

